

PERFORMANCE CHARACTERISTICS

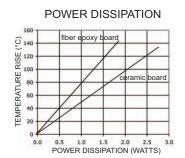
(1)+/- 0.5% limited availability

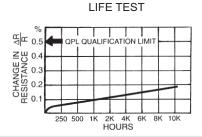
ENVIRONMENTAL PERFORMANCE (2)

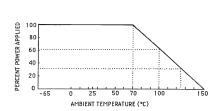
Thermal Shock	±0.03%
Low Temperature Operation	±0.03%
Short-time Overload	±0.03%
Resistance to Bonding Exposure	±0.03%
Moisture Resistance	±0.05%
High Temperature Exposure	±0.05%
Life Test	See Chart

(2)Typical resistance change, test methods and criteria per MIL-PRF-55342.

CURRENT NOISE 100 31.6 430 10.0 420 420 431.00 431







POWER DERATING

PART NUMBERING

S 1206 C P X 150 J 20 - TR

PACKAGING CODE: - TR = Tape/Reel - W = Waffle Carrier (Default packaging is Bulk)

TEMPERATURE CHARACTERISTIC: 10: ±100 ppm 20: ±200 ppm 30: ±300 ppm

TOLERANCE: F: 1% G: 2% J: 5% K: 10% M: 20%

RESISTANCE VALUE:

Four digits are used for tolerances of 1% or lower, three digits are used above 1%. Leading digits are significant while the last digit specifies the number of zeros to add. The letter "R" is used to represent the decimal for fractional ohmic values. Example: 5R6 is 5.6 ohms.

TERMINATION FINISH: X: Sn60 over Nickel (Solderable) C: Silver bearing (Epoxy bondable-RoHS) G: Gold (Epoxy bondable-RoHS) Y: Silver over Nickel (Solderable -RoHS) Z: Gold over Nickel (Solderable-RoHS)

PRODUCT DESIGNATION: P: Thick film on alumina U: Untrimmed alumina (10% & 20% tolerance only)

TERMINATION TYPE: C: Wraparound termination

SIZE CODE

GRADE: S: Standard Production H: High Reliability (For Screening options, contact the factory

MECHANICAL

 INCHES
 MILLIMETERS

 Length
 .126 (.124 - .134) 3.20 (3.15 - 3.40)

 Width
 .061 (.059 - .067) 1.55 (1.50 - 1.70)

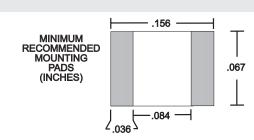
 Thickness
 .018 (.015 - .023) 0.46 (0.38 - 0.58)

 Top Term
 .016 (.010 - .025) 0.41 (0.25 - 0.64)

 Bottom Term
 .018 (.010 - .025) 0.46 (0.25 - 0.64)

 Gap
 .090 (.086 - .094) 2.29 (2.18 - 2.39)

 Approx. Weight
 .0084 grams



"Specifications subject to change without notice."

STATE OF THE ART, INC. 2470 Fox Hill Road, State College, PA 16803-1797

Phone (814) 355-8004 Fax (814) 355-2714 Toll Free 1-800-458-3401

www.resistor.com

02/08/08